# Livestock Judging Guide

03

By
Neal Smith
Extension Area Specialist – 4-H

### Module 2: Beef Cattle



Judging Breeding Heifers

## Judging Beef Cattle

### CB

- **™** Will Evaluate:
  - **3** Breeding Heifers
  - **Market Steers**
- Do Not Judge Bulls at Regional 4-H Contest
- Carn Terms To Use:
  - When judging breeding cattle
  - When judging market animals



## Judging Beef Cattle


### CS

- Ideal breeding heifers or bulls should:
  - ⊗ Be well balanced

  - Show meat-type characteristics

  - Display adequate reproductive organs

### Ideal Beef Heifer




### Ideal Beef Heifer

03

Long, smooth muscled rear quarter

Correct set of hocks

Legs set wide apart



- Regin at the Ground & Work UP
- Start at the Rear and Work Forward
- Rank Animals Based On:
  - Traits of importance they possess
  - Evaluate most important traits first
- **Contestants** should:
  - Eliminate any easy placings
  - Place the remainder based on the volume of the important traits

### CB

#### Ranking of Traits in the Order of Importance:

- Soundness & structural correctness
- **©** Capacity or volume
- Style and balance
- **S** Degree of muscling
- **G** Femininity



### 03

- S Feet, legs and connected structure
- Start evaluation:
  - At the ground
  - Work up a joint at a time
- Carefully consider
  - **Reet**
  - **Residual** Pasterns
  - **M** Hocks
  - Rump
  - **Knees**
  - Shoulders



### 03

#### Reet should be:

- **Big**
- **S** Even-toed
- Squarely placed
- Toes pointing straight forward



### 03

#### Splay-footed



Feet turned out and not squarely under heifer.
Puts stress on inside toes and inside of the knees.

#### Poor depth of heel



Feet with poor depth of heel. Hoof-skin junction sets too close to the ground.

### CB

- Real Pasterns should be:
  - Strong and flexible
  - Allows cushion and give in foot & ankle
- - **©** Restrict flex
- **Weak pasterns:** 
  - Too much set or angle
  - **Adds** pressure on joints





Correct set to the pasterns





Pastern has too much set, limiting depth of heel and adding pressure to the ankle.



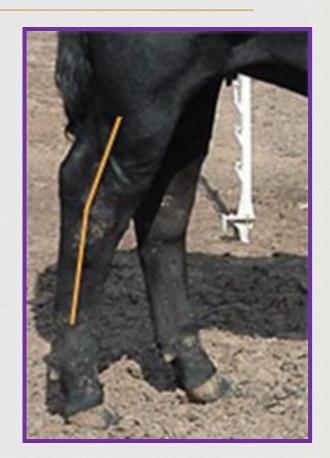
Pastern is too straight, lacking flex and cushion.

### CB

#### <sup>™</sup> Hocks should be:

- Constructed of a clean, flat bone
- With a slight degree of set
- Allowing for maximum:
  - **Representation** Power
  - **Mobility**

Correct set to the hocks



### 03

#### Post-legged




Hock is too straight, severely limits flexibility and puts stress on the joint.

#### Sickle-hocked



Too much set to the hock, forces rear feet too far under the heifer adding pressure to hip and rump.

#### Cow-hocked




Hocks turn in, does not provide good balance of weight, and places stress on inside toes and ankles

- - CS Level from hooks to pin bone
  - S Essential for length of stride



Correct rump structure



Rump structure too steep


### CS

- Shoulder set and shape:
  - Control degree of motion in front end
  - Allows for flexibility
- Determine correct shoulder angle:
  - S View cattle on the move
  - 2 Pay attention to length of stride
  - Rear foot should step in track made by front foot


Nice set and smoothness of shoulder







Poor set or angle of shoulder, too straight, will restrict stride



Shoulder too course, does not lay smooth

### 03

- Amount of body volume a heifer possesses
- Necessary to perform at a high level
- And, still maintain body condition
- Associated with:
  - Reproduction traits
  - **Representation** Performance traits




### 03

- - **3** Determined by:
    - Rody width (spring of rib)
    - ⊗ Body depth
  - Heifers should be:
    - **Wide bodied**
    - Good spring of rib
  - OB Depth should be:
    - □ Uniform from front to back
    - More than 50% of heifer's height from top of back to ground




Bold spring of rib



### 03

#### Lacks adequate capacity



Very narrow bodied, with no spring of rib

#### Too short bodied



Lacks depth, especially in rear flank

### CB

- OB Degree of muscling in heifers should be evaluated:
  - Rirst through center of the quarter
  - Read Base width of rear feet as heifer walks
  - Shape over heifer's top
- Critical to compare base width at the ground to top width
- On a lean animal that is heavy muscled:
  - Rase width and top width will be equal

### CS

- - G Fat can cause mistakes in evaluating muscle shape
  - S Fat can:



Light muscled



Very narrow

Average muscled



Average width

Heavy muscled

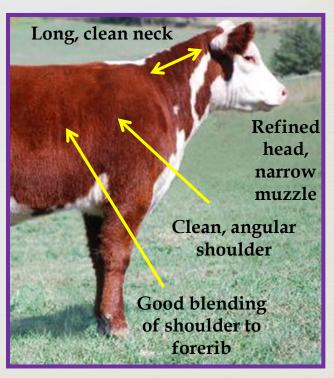


Good width


### CB


- Femininity refers to the "prettiness" of the heifer
- Traits to consider:
  - Refinement of head

  - Releasing of shoulder to forerib









### Test Your Skills



#### Place this class of heifers







## Official Placing

03



Official Placing: 1-4-2-3

Cuts: 5 - 2 - 5